What is ADPAAS?

The Army Disaster Personnel Accountability and Assessment System (ADPAAS) is a website designed to help Army personnel and their Families directly affected by natural an man-made disasters.

ADPAAS allows personnel to do the following:

- ▼ Update Personnel Accounting Status
- ▼ Update Contact Information
- ▼ Update Displaced (Safe Haven) Location
- ▼ Update Family Member Information
- ▼ Submit a Needs Assessment Survey

Why is ADPAAS needed?

- ADPAAS provides a tool to report your status, current location, update emergency contact information and request assistance.
- ADPAAS helps Army leadership account for personnel and to make decisions that supports you and your family.

Additional Resources

- ADPAAS Home Page for timely, up-to-date System Announcements.
- ADPAAS Reference Library for useful websites and phone numbers.

Who can use ADPAAS?

ADPAAS is available for all Department of the Army affiliated personnel and their Family Members. This includes, Active Duty, Selected Reserves, National Guard, DA Civilians, OCONUS DA Contractors, Non-Appropriated Fund employees and their Family Members.

Where is ADPAAS on the Internet?

https://pki.adpaas.army.mil/

What if I do not have Internet?

If you are displaced from home or do not have internet access, you may:

- ▼ Contact your Command Officer Representative
- ▼ Request assistance from your local authorities and relief agencies
- ▼ Contact the ADPAAS Information Line

ADPAAS Information Line 1-800-833-6622, Option 6 Email: paas@us.navy.mil Military OneSource 1-800-342-9647

Remember to Account at your its just available opportunity.

For more details, contact the ADPAAS Team at usarmy.pentagon-e.hqda.mbx.adpaas@army.mil

Army Disaster Personnel Accountability and Assessment System



Supporting Soldiers, Civilians, and Families during a Disaster



https://pki.adpaas.army.mil

How does **ADPAAS** work?

ADPAAS allows you and your Family to submit vital information into a secure website using your computer.

To update your accounting status, complete the following steps:

Step 1: Use this web address

https://pki.adpaas.army.mil/

Step 2: Log in using either the PIV/CAC or the username/password option



Note: If you see the window below, you are not affected by a disaster or required to complete a needs assessment survey. You may log out.



If you are affected by an event, the window below will appear:

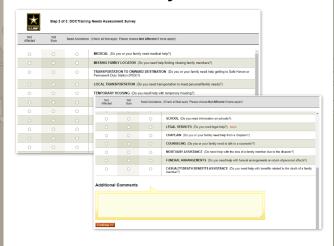
Step 3: Choose your status



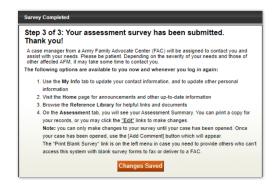
Step 4: Review the survey introduction and click the "Continue" button



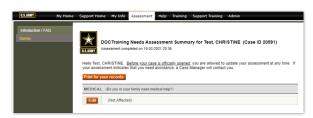
Step 5: Complete & submit the Needs Assessment Survey



Step 6: Review and close the confirmation window



Step 7: Print your survey for your records



You have completed entering your accountability status and assessing your needs.

Please view the homepage for up to date information.

Once complete, you may logout.

Important notes:

- ▼ Update your contact and location information regularly by choosing the **My Info** tab.
- ▼ If you complete a "Needs Assessment Survey," a case manager will contact you. If you have any questions contact the ADPAAS Information Line.